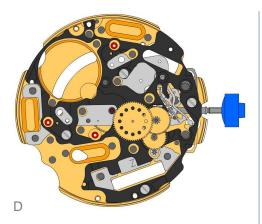
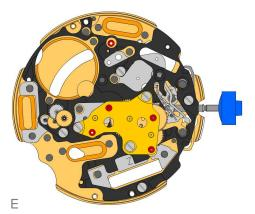


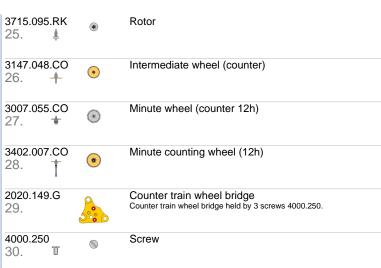
3603.079 17.		Plastic bracket Plastic bracket held by 1 screw 4000.250.
4000.250 18. T	\oint{\oint}	Screw
3715.094.RK 19.	*	Rotor

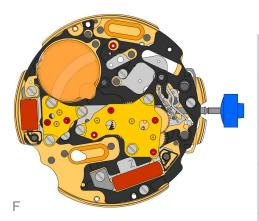




3147.046.CO 20. +	Intermediate wheel
3136.142.CO 21. *	Second wheel (long)
3122.056.CO 22.	Third wheel
2020.148.G 23.	Train wheel bridge Train wheel bridge held by 3 screws 4000.250.
4000.250 24.	Screw

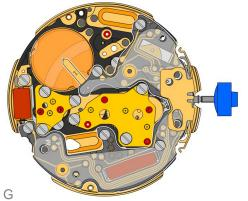




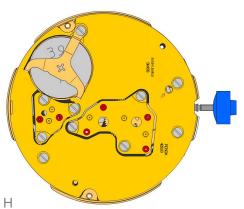


3621.053.RK 31.		Coil Attention: Please hold the coil only on the grey coil core. Coil held by 1 screw 4000.250.
3621.054.RK 32.		Coil (counter 9h, chrono) Attention: Please hold the coil only on the grey coil core.
3601.118 33.	6	Contact strip Contact strip held by 1 screw 4000.250.
4000.250 34. T		Screw
3503.054 35.	0	Tube
3503.054 36.	0	Tube
3603.034 37.		Battery insulator



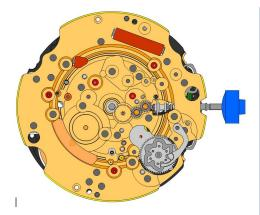


3612.144.4220 38.	Electronic module Electronic module held by 5 screws 4000.248. Electronic measurements may be realised now.
4000.248 39.	Screw
3603.069 40.	Circuit insulator
3601.107.G 41.	Pusher contact spring

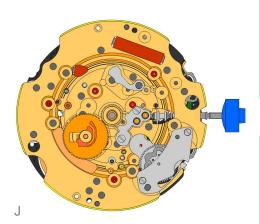


	2130.138.G.M01.4220B 42.	Electronic module cover Electronic module cover held by 3 screws 4000.250.
	3600.010.HGF 43.	Battery 395
	3601.109.G 44.	Bridle + Bridle held by 1 screw 4000.250.
	4000.250 45. T	Screw



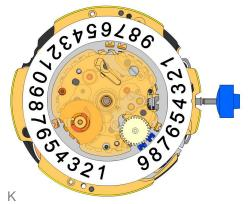






2130.142 54.	8.59	Tens jumper maintaining plate Tens jumper maintaining plate held by 2 screws 4000.306. Tensioning the spring arm.
4010.306 55. ⊨	•	Screw
3301.242 56.	©	Hour wheel (Aig.2)
3315.016 57.	0	Friction spring
3004.224.CO 58.		Date indicator driving wheel
3500.049 59.		Date jumper



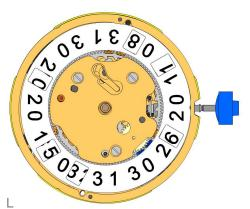


3504.214.AD.	1.A.	Units indicator (standard) Nick of the indicator at 3 o'clock.
3147.054 61.	Augustia	Tens intermediate wheel
2130.141 62.		Date indicator maintaining plate Date indicator maintaining plate held by 1 screw 4000.250.
3905.070 63.		Date jumper spring Insert the date jumper spring in the provided opening.

Tens indicator (standard) Nick of the indicator at 3 o`clock

3504.215.AD.1.A

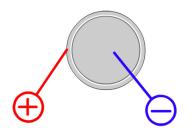
64.



2130.140.G 65.		Date mechanism maintaining plate Date mechanism maintaining plate held by 2 screws 4000.250.
4000.250 66. T		Screw
3506.072.G 67.		Dial support
8200 68.	8	Moebius 8200
9014 69.	i	Moebius 9014
124 70.	8	Jismaa 124
9020 71.	i	Moebius 9020

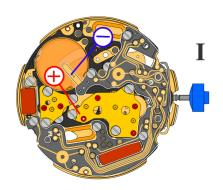


4220.B



395 **Battery**

Voltage 1.55 V

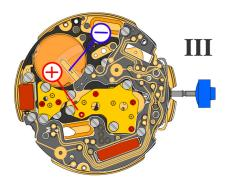


Setting stem in position I, calendar not in gear, 60 s measuring interval for rate and consumption:

Typical consumption 1.32 μΑ Maximal consumption 1.65 µA

-10s/M. .. +20s/M. Rate

Lower working voltage limit 1.20 V

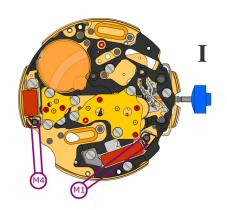


Setting stem in position III, 60 s measuring interval:

Typical consumption 0.10 μΑ Maximal consumption 0.30 μΑ

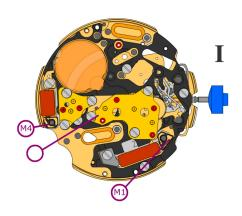


4220.B



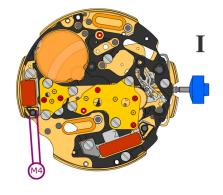
Coil resistance M1 1.90 k Ω .. 2.10 k Ω

Coil resistance M4 1.68 k Ω .. 1.88 k Ω



Coil isolation M1/M4

 $\infty k\Omega$



Signal generator (4.9 ms, 8 Hz):

Lower working voltage limit M4

1.20 V